E-mail: Helen@kingtechgroup.cn

TEL: 86-755- 23037763

Mobile: +86-139-2528-0716

Web: www.kingtechgroup.cn



SPECIFICATION

Product Model: PV0705YX50E (Rev.V0)

| Designed by | R&D Checked by | Quality Department by | Approved by |
|-------------|----------------|-----------------------|-------------|
| | | | |

Approval by Customer:

Ok

NG, Problem survey

Approved By_____

Rev.V0 1/22

E-mail: Helen@kingtechgroup.cn

TEL: 86-755- 23037763

Mobile: +86-139-2528-0716

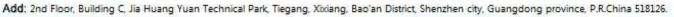
Web: www.kingtechgroup.cn

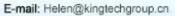


Revision Record

| REV DATE | CONTENTS | Note |
|------------|-----------|------|
| 2015/05/22 | NEW ISSUE | |
| | | |
| | | |
| | | |
| | | |
| | | |
| | | |
| | | |
| | | |
| | | |
| | | |
| | | |
| | | |
| | | |
| | | |
| | | |
| | | |
| | | |
| | | |
| | | |
| | | |
| | | |
| | | |
| | | |

Rev.V0 2/22





TEL: 86-755- 23037763

Mobile: +86-139-2528-0716





Table of Contents

| List | Description | Page No. |
|------|-----------------------------------------|----------|
| | Cover | 1 |
| | Revision Record | 2 |
| | Table of Contents | 3 |
| 1 | Scope | 4 |
| 2 | General Information | 4 |
| 3 | External Dimensions | 5 |
| 4 | Interface Description | 6 |
| 5 | Absolute Maximum Ratings | 8 |
| 6 | DC Characteristics | 8 |
| 7 | Timing Characteristics | 9 |
| 8 | Backlight Characteristics | 13 |
| 9 | Optical Characteristics | 14 |
| 10 | Reliability Test Conditions and Methods | 16 |
| 11 | Inspection Standard | 17 |
| 12 | Handling Precautions | 21 |
| 13 | Precaution for Use | 22 |
| 14 | Packing Method | 22 |

Rev.V0 3/22

E-mail: Helen@kingtechgroup.cn

TEL: 86-755- 23037763

Mobile: +86-139-2528-0716

Web: www.kingtechgroup.cn



1. Scope

This specification defines general provisions as well as inspection standards for TFT module supplied by Kingtech Group Co.,Ltd.

If the event of unforeseen problem or unspecified items may occur, naturally shall negotiate and agree to solution

2. General Information

| TITEM | STANDARD VALUES | UNITS |
|--------------------------------|------------------------------------|-------|
| LCD type | 7.0"TFT | |
| Dot arrangement | 800×3(RGB)×480 | dots |
| Color filter array | RGB vertical stripe | |
| Display mode | TN / Transmissive / Normally white | - |
| Gray Scale Inversion Direction | 6 o'clock | |
| Eyes Viewing Direction | 12 O'clock | |
| Module size | 164.9(W)×100(H)×5.7(T) | mm |
| Active area | 154.08(W)×85.92(H) | mm |
| Dot pitch | 0.1926(W)×0.1790(H) | mm |
| Interface | 24-bit Parallel RGB Interface | |
| Operating temperature | -20 ~ +70 | °C |
| Storage temperature | -30 ~ +80 | °C |
| Back Light | 27 White LED | |
| Weight | TBD | g |

Rev.V0 4/22



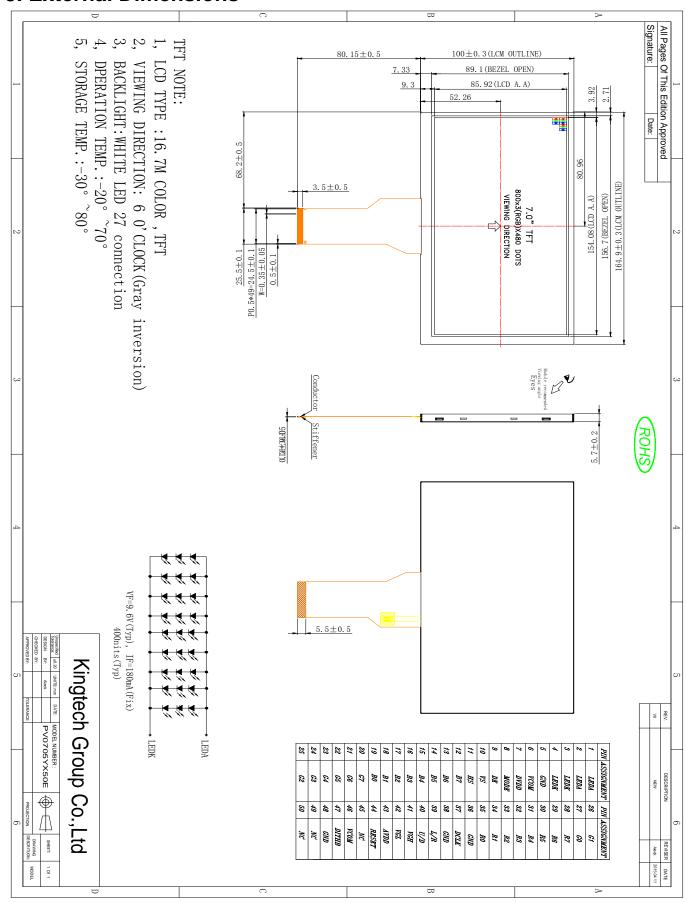
TEL: 86-755-23037763

Mobile: +86-139-2528-0716

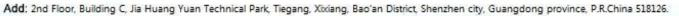
Web: www.kingtechgroup.cn



3. External Dimensions



Rev.V0 5/22



TEL: 86-755- 23037763

Mobile: +86-139-2528-0716

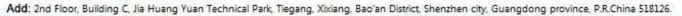
Web: www.kingtechgroup.cn



4. Interface Description

| 4. interi | . Interface Description | | | | | | |
|-----------|-------------------------|-----------------------------------------------------------------------|--|--|--|--|--|
| PIN | PIN NAME | DESCRIPTION | | | | | |
| 1 | LEDA | LED booklight (Anada) | | | | | |
| 2 | LEDA | LED backlight (Anode). | | | | | |
| 3 | LEDK | LED booklight (Cathodo) | | | | | |
| 4 | LEDK | LED backlight (Cathode). | | | | | |
| 5 | GND | Power ground | | | | | |
| 6 | VCOM | Common Voltage. | | | | | |
| 7 | DVDD | Digital Power. | | | | | |
| 8 | MODE | DE/SYNC mode select. Normally pull high. H: DE mode. L: HSD/VSD mode. | | | | | |
| 9 | DE | Data Enable signal. | | | | | |
| 10 | VS | Vertical sync input. Negative polarity. | | | | | |
| 11 | HS | Horizontal sync input. Negative polarity. | | | | | |
| 12 | B7 | Blue Data Input (MSB). | | | | | |
| 13 | B6 | Blue Data Input. | | | | | |
| 14 | B5 | Blue Data Input. | | | | | |
| 15 | B4 | Blue Data Input. | | | | | |
| 16 | B3 | Blue Data Input. | | | | | |
| 17 | B2 | Blue Data Input. | | | | | |
| 18 | B1 | Blue Data Input. | | | | | |
| 19 | B0 | Blue Data Input (LSB). | | | | | |
| 20 | G7 | Green Data Input (MSB). | | | | | |
| 21 | G6 | Green Data Input. | | | | | |
| 22 | G5 | Green Data Input. | | | | | |
| 23 | G4 | Green Data Input. | | | | | |
| 24 | G3 | Green Data Input. | | | | | |
| 25 | G2 | Green Data Input. | | | | | |
| 26 | G1 | Green Data Input. | | | | | |
| 27 | G0 | Green Data Input (LSB). | | | | | |
| 28 | R7 | Red Data Input (MSB). | | | | | |
| 29 | R6 | Red Data Input. | | | | | |
| 30 | R5 | Red Data Input. | | | | | |
| 31 | R4 | Red Data Input. | | | | | |
| 32 | R3 | Red Data Input. | | | | | |
| 33 | R2 | Red Data Input. | | | | | |
| 34 | R1 | Red Data Input. | | | | | |
| 35 | R0 | Red Data Input (LSB). | | | | | |
| 36 | GND | Power ground. | | | | | |
| 37 | DCLK | Clock input. | | | | | |
| 38 | GND | Power ground. | | | | | |

Rev.V0 6/22



TEL: 86-755- 23037763

Mobile: +86-139-2528-0716

Web: www.kingtechgroup.cn

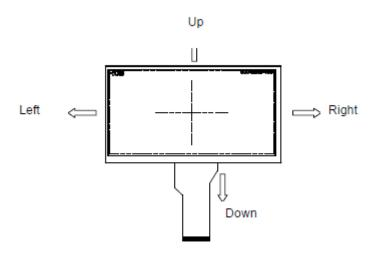


| 39 | L/R | Left or Right Display Control. |
|----|-------|--------------------------------------------------------------------------------------------------------------------------------------------------------------|
| 40 | U/D | Up / Down Display Control. |
| 41 | VGH | Positive Power for TFT. |
| 42 | VGL | Negative Power for TFT. |
| 43 | AVDD | Analog Power. |
| 44 | RESET | Global reset pin. Active low to enter reset state. Suggest to connecting with an RC reset circuit for stability. Normally pull high.(R=10KΩ, C=1μF) |
| 45 | NC. | Not connect. |
| 46 | VCOM | Common Voltage. |
| 47 | DITHB | Dithering function enable control. (Normally pull high) DITHB="L", to enable internal dithering function. DITHB="H", to disable internal dithering function. |
| 48 | GND | Power ground. |
| 49 | NC. | Not connect. |
| 50 | NC. | Not connect. |

[Note1] L/R: left or right setting U/D: up or down setting

| L/R | U/D | Data shifting |
|------|------|-------------------------------------------------|
| DVDD | GND | Left → Right, Up → Down(default) |
| GND | GND | Right \rightarrow Left, Up \rightarrow Down |
| DVDD | DVDD | Left \rightarrow Right, Down \rightarrow Up |
| GND | DVDD | $Right \to Left, \ Down \to Up$ |

Definition of scanning direction:



Rev.V0 7/22

E-mail: Helen@kingtechgroup.cn

TEL: 86-755- 23037763

Mobile: +86-139-2528-0716

Web: www.kingtechgroup.cn



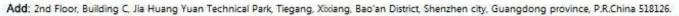
5. Absolute Maximum Ratings

| Item | Symbol | Min. | Max. | Unit |
|---------------------------|---------|-------|------|------|
| Digital Supply Voltage | DVDD | -0.3 | 5.0 | V |
| Analog Supply Voltage | AVDD | 6.5 | 13.5 | V |
| Gate On Voltage | VGH | -0.3 | 40.0 | V |
| Gate Off Voltage | VGL | -20.0 | 0.3 | V |
| Gate On- Gate Off Voltage | VGH-VGL | - | 40.0 | V |
| Operating Temperature | Тор | -20 | 70 | °C |
| Storage Temperature | Тѕт | -30 | 85 | °C |
| Storage Humidity | HD | 20 | 90 | %RH |

6. DC Characteristics

| Item | Symbol | Min. | Тур. | Max. | Unit | Remark |
|------------------------|--------|---------|------|---------|----------|--------|
| Digital Supply Voltage | DVDD | 3.0 | 3.3 | 3.6 | V | - |
| Analog Supply Voltage | AVDD | 10.2 | 10.4 | 10.6 | ٧ | - |
| Gate On Voltage | VGH | 15.3 | 16.0 | 16.7 | V | - |
| Gate Off Voltage | VGL | -7.7 | -7.0 | -6.3 | ٧ | - |
| Common Voltage | VCOM | 3.8 | 4.0 | 4.2 | V | - |
| Logio logut Voltago | VIH | 0.7DVDD | - | DVDD | V | - |
| Logic Input Voltage | VIL | GND | - | 0.3DVDD | V | - |

Rev.V0 8/22



TEL: 86-755- 23037763

Mobile: +86-139-2528-0716

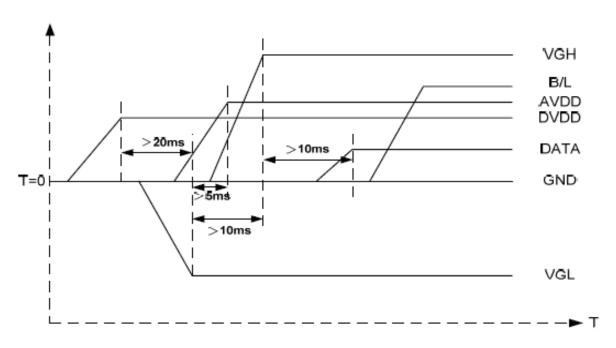
Web: www.kingtechgroup.cn



7. Timing Characteristics

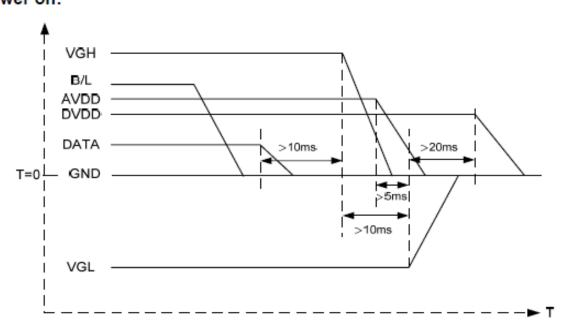
7.1 Power Sequence

a. Power on:



 $DV_{DD} \rightarrow VGL \rightarrow VGH \rightarrow Data \rightarrow B/L$

b. Power off:



 $B/L \rightarrow Data \rightarrow VGH \rightarrow VGL \rightarrow DV_{DD}$

Note: Data include R0~R7, B0~B7, GO~G7, U/D, L/R, DCLK, HS,VS,DE.

Rev.V0 9/22

E-mail: Helen@kingtechgroup.cn

TEL: 86-755- 23037763

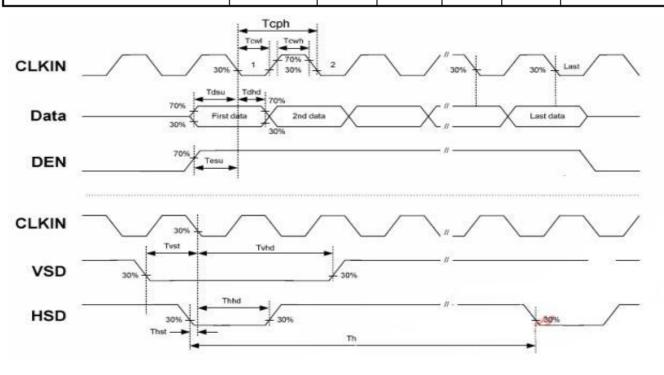
Mobile: +86-139-2528-0716

Web: www.kingtechgroup.cn

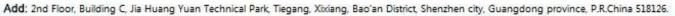


7.2 AC Electrical Characteristics

| Item | Cumbal | | Values | | Unit | Remark |
|-------------------------------------|------------------|------|--------|------|------|-----------------------------------|
| item | Symbol | Min. | Тур. | Max. | Onit | Kemark |
| HS setup time | Thst | 8 | - | - | ns | |
| HS hold time | Thhd | 8 | - | - | ns | |
| VS setup time | Tvst | 8 | - | - | ns | |
| VS hold time | Tvhd | 8 | ŀ | - | ns | |
| Data setup time | Tdsu | 8 | - | - | ns | |
| Data hole time | Tdhd | 8 | - | - | ns | |
| DE setup time | Tesu | 8 | - | - | ns | |
| DE hole time | Tehd | 8 | - | - | ns | |
| DV _{DD} Power On Slew rate | TPOR | - | - | 20 | ms | From 0 to 90% DV _{DD} |
| RESET pulse width | T _{Rst} | 1 | - | - | ms | |
| DCLK cycle time | Tooh | 20 | - | - | ns | |
| DCLK pulse duty | Towh | 40 | 50 | 60 | % | |



Rev.V0 10/22



TEL: 86-755-23037763

Mobile: +86-139-2528-0716

Web: www.kingtechgroup.cn

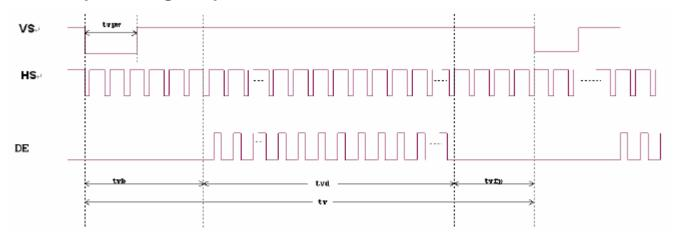


7.3 Data Input Format

Horizontal input timing diagram



Vertial input timing diagram



Rev.V0 11/22

E-mail: Helen@kingtechgroup.cn

TEL: 86-755- 23037763

Mobile: +86-139-2528-0716

Web: www.kingtechgroup.cn



7.4 Timing

| Item | Symbol | | Values | Unit | Remark | |
|-------------------------|--------|------|--------|------|--------|----------|
| item | Symbol | Min. | Тур. | Max. | | Kelliark |
| Horizontal Display Area | thd | - | 800 | - | DCLK | |
| DCLK Frequency | fclk | 26.4 | 33.3 | 46.8 | MHz | |
| One Horizontal Line | th | 862 | 1056 | 1200 | DCLK | |
| HS pulse width | įthpw | 1 | - | 40 | DCLK | |
| HS Blanking | thb | 46 | 46 | 46 | DCLK | |
| HS Front Porch | thfp | 16 | 210 | 354 | DCLK | |

| ltom. | Cumbal | | Values | Unit | Remark | |
|-----------------------|--------|------|--------|------|--------|--------|
| Item | Symbol | Min. | Тур. | Max. | Unit | Remark |
| Vertical Display Area | tvd | - | 480 | - | TH | |
| VS period time | tv | 510 | 525 | 650 | TH | |
| VS pulse width | tvpw | 1 | - | 20 | TH | |
| VS Blanking | tvb | 23 | 23 | 23 | TH | |
| VS Front Porch | tvfp | 7 | 22 | 147 | TH | |

Rev.V0 12/22

E-mail: Helen@kingtechgroup.cn

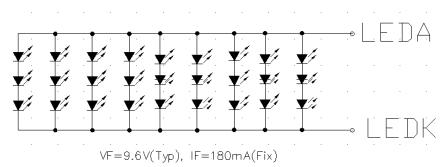
TEL: 86-755- 23037763

Mobile: +86-139-2528-0716

Web: www.kingtechgroup.cn



8. Backlight Characteristic



| Item | Symbol | MIN | TYP | MAX | UNIT | Test Condition |
|----------------------------|--------|-----|-------|------|-------------------|----------------|
| Supply Voltage | Vf | 8.7 | 9.6 | 10.5 | V | If=180mA |
| Supply Current | If | - | 180 | - | mA | - |
| Luminous Intensity for LCM | - | 350 | 400 | - | cd/m ² | If=180mA |
| Uniformity for LCM | - | 80 | - | - | % | If=180mA |
| Life Time | - | - | 50000 | - | Hr | lf=180mA |
| Backlight Color | White | | | | | |

Rev.V0 13/22

E-mail: Helen@kingtechgroup.cn

TEL: 86-755- 23037763

Mobile: +86-139-2528-0716

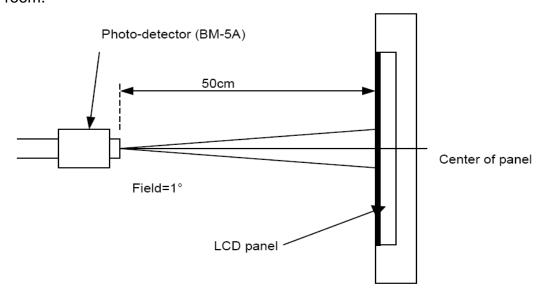
Web: www.kingtechgroup.cn



9. Optical Characteristics

| Item | Conditions | | Min. | Тур. | Max. | Unit | Note | |
|---------------------------------------|------------|----|-------|------|---------------|--------|-------------|--|
| Viewing Angle | Horizontal | θL | 60 | 70 | - | degree | | |
| | | θR | 60 | 70 | - | | (1),(2),(6) | |
| (CR>10) | Markant | θт | 40 | 50 | - | | | |
| | Vertical | θв | 60 | 70 | - | | | |
| Contrast Ratio | Center | | 400 | 500 | - | - | (1),(3),(6) | |
| Doopongo Timo | Rising | | - | 10 | 20 | ms | (1),(4),(6) | |
| Response Time | Falling | | - | 15 | 30 | | | |
| | Red x | | | TBD | Typ. +0.05 | - | (1), (6) | |
| | Red y | | | TBD | | - | | |
| | Green x | | | TBD | | - | | |
| CF Color Chromaticity (CIE1931) | Green y | | Тур. | TBD | | - | | |
| | Blue x | | -0.05 | TBD | | - | | |
| | Blue y | | | TBD | | - | | |
| | White x | | | TBD | | - | | |
| | White y | | | TBD | | - | | |

Note (1) Measurement Setup: The LCD module should be stabilized at given temp. 25°C for 15 minutes to avoid abrupt temperature change during measuring. In order to stabilize the luminance, the measurement should be executed after lighting backlight for 15 minutes in a windless room.



Rev.V0 14/22

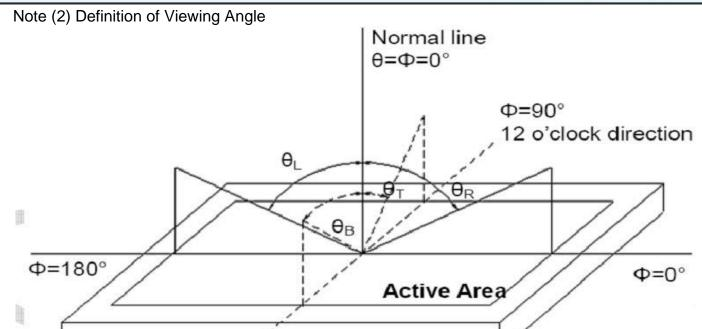
E-mail: Helen@kingtechgroup.cn

TEL: 86-755-23037763

Mobile: +86-139-2528-0716

Web: www.kingtechgroup.cn





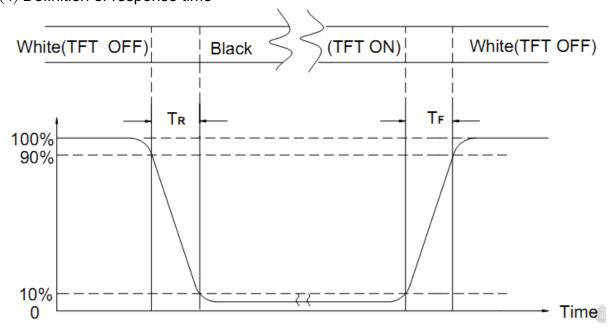
Note (3) Definition of Contrast Ratio (CR)

The contrast ratio can be calculated by the following expression Contrast Ratio (CR) = L63 / L0

 $\Phi = 270^{\circ}$

L63: Luminance of gray level 63, L0: Luminance of gray level 0

Note (4) Definition of response time



Note (5) Definition of Transmittance (Module is without signal input)

Transmittance = Center Luminance of LCD / Center Luminance of Back Light x 100%

Note (6) Definition of color chromaticity (CIE1931)

Color coordinates measured at the center point of LCD

Rev.V0 15/22

E-mail: Helen@kingtechgroup.cn

TEL: 86-755- 23037763

Mobile: +86-139-2528-0716



10. Reliability Test Conditions and Methods

| 10. Reliability Test Conditions and Methods | | | | | | |
|---------------------------------------------|-----------------------------------------------------|---------------------------------------------------------------------------------------------------------------------------------------------------------------------------------------------------------------------------------------------------------------------------------------------------------------------------------------------------------------------------------------------------|--|--|--|--|
| NO. | TEST ITEMS | TEST CONDITION | | | | |
| 1 | High Temperature Storage | Keep in 80°C ±5 °C 96 hrs Surrounding temperature, then storage at normal condition 4hrs. | | | | |
| 2 | Low Temperature Storage | Keep in -30°C ±5°C 96 hrs Surrounding temperature, then storage at normal condition 4hrs. | | | | |
| 3 | High Temperature / High Humidity Storage Test | Keep in 50 °C / 90% R.H duration for 96 hrs Surrounding temperature, then storage at normal condition 4hrs. (Excluding the polarizer) | | | | |
| 4 | Temperature Cycling Storage Test | -20°C → +25°C → 70°C → +25°C (30mins) (5mins) (30mins) (5mins) 10 Cycle Surrounding temperature, then storage at normal condition 4hrs. | | | | |
| (5) | ESD Test | Air Discharge: Apply 2 KV with 5 times Discharge for each polarity +/- 1. Temperature ambiance : 15°C~35°C 2. Humidity relative : 30%~60% 3. Energy Storage Capacitance(Cs + Cd) : 150pF±10% 4. Discharge Resistance(Rd) : 330Ω±10% 5. Discharge, mode of operation : Single Discharge (time between successive discharges at least 1 sec) (Tolerance if the output voltage indication : ±5%) | | | | |
| 6 | Vibration Test (Packaged) | Sine wave 10~55 Hz frequency (1 min/sweep) The amplitude of vibration :1.5 mm Each direction (X \ Y \ Z) duration for 2 Hrs | | | | |
| 7 | Drop Test (Packaged) | Packing Weight (Kg) Drop Height (cm) 0 ~ 45.4 122 45.4 ~ 90.8 76 90.8 ~ 454 61 Over 454 46 Drop Direction: **1 corner / 3 edges / 6 sides each 1 time | | | | |

Rev.V0 16/22

E-mail: Helen@kingtechgroup.cn

TEL: 86-755- 23037763

Mobile: +86-139-2528-0716

Web: www.kingtechgroup.cn



11. Inspection Standard

11.1. QUALITY:

THE QUALITY OF GOODS SUPPLIED TO PURCHASER SHALL COME UP TO THE FOLLOWING STANDARD.

11.1.1. THE METHOD OF PRESERVING GOODS

AFTER DELIVERY OF GOODS FROM AMSON TO PURCHASER. PURCHASER SHALL CONTROL THE LCM AT -10 $^{\circ}$ C TO 40 $^{\circ}$ C, AND IT MIGHT BE DESIRABLE TO KEEP AT THE NORMAL ROOM TEMPERATURE AND HUMIDITY UNTIL INCOMING INSPECTION OR THROWING INTO PROCESS LINE.

11.1.2. INCOMING INSPECTION

(A) THE METHOD OF INSPECTION

IF PURCHASER MAKE AN INCOMING INSPECTION, A SAMPLING PLAN SHALL BE APPLIED ON THE CONDITION THAT QUALITY OF ONE DELIVERY SHALL BE REGARDED AS ONE LOT.

(B) THE STANDARD OF QUALITY

ISO-2859-1 (SAME AS MIL-STD-105E), LEVEL II SINGLE PLAN.

| CLASS | AQL(%) |
|----------|--------|
| CRITICAL | 0.4 % |
| MAJOR | 0.65 % |
| MINOR | 1.5 % |
| TOTAL | 1.5 % |

EVERY ITEM SHALL BE INSPECTED ACCORDING TO THE CLASS.

(C) MEASURE

IF AS THE RESULT OF ABOVE RECEIVING INSPECTION, A LOT OUT IS DISCOVERED. PURCHASER SHALL BE INFORM SELLER OF IT WITHIN SEVEN DAYS. BUT FIRST SHIPMENT WITHIN FOURTEEN DAYS.

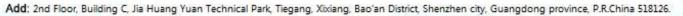
11.1.3. WARRANTY POLICY

AMSON WILL PROVIDE ONE-YEAR WARRANTY FOR THE PRODUCTS ONLY IF UNDER SPECIFICATION OPERATING CONDITIONS. AMSON WILL REPLACE NEW PRODUCTS FOR THESE DEFECT PRODUCTS WHICH UNDER WARRANTY PERIOD AND BELONG TO THE RESPONSIBILITY OF AMSON.

11.2. CHECKING CONDITION

- 11.2.1. CHECKING DIRECTION SHALL BE IN THE 45 DEGREE AREA TO FACE THE SAMPLE.
- 11.2.2. CHECKER SHALL SEE OVER 300±25 mm. WITH BARE EYES FAR FROM SAMPLE AND USING 2 PCS. OF 20W FLUORESCENT LAMP.

Rev.V0 17/22



TEL: 86-755- 23037763

Mobile: +86-139-2528-0716

Web: www.kingtechgroup.cn



11.3. INSPECTION PLAN:

| 11.5. INST EO | TION PLAN : | | |
|---------------|------------------------------------------------------------------------------|--------------------------------------------------------------------------------------------------------------------------------|----------|
| CLASS | ITEM | JUDGEMENT | CLASS |
| PACKING & | OUTSIDE AND INSIDE PACKAGE | "MODEL NO.", "LOT NO." AND "QUANTITY" SHOULD INDICATE ON THE PACKAGE. | Minor |
| INDICATE | 2. MODEL MIXED AND QUANTITY | OTHER MODEL MIXEDREJECTED QUANTITY SHORT OR OVERREJECTED | Critical |
| | 3. PRODUCT INDICATION | "MODEL NO." SHOULD INDICATE ON THE PRODUCT | Major |
| ASSEMBLY | 4. DIMENSION, LCD GLASS SCRATCH AND SCRIBE DEFECT. | ACCORDING TO SPECIFICATION OR DRAWING. | Major |
| | 5. VIEWING AREA | POLARIZER EDGE OR LCD'S SEALING LINE IS VISABLE IN THE VIEWING AREAREJECTED | Minor |
| | 6. BLEMISH - BLACK SPOT - WHITE SPOT IN THE LCD AND LCD GLASS CRACKS | ACCORDING TO STANDARD OF VISUAL INSPECTION(INSIDE VIEWING AREA) | Minor |
| APPEARANCE | 7. BLEMISH - BLACK SPOT WHITE SPOT AND SCRATCH ON THE POLARIZER | ACCORDING TO STANDARD OF VISUAL INSPECTION(INSIDE VIEWING AREA) | Minor |
| | 8. BUBBLE IN POLARIZER | ACCORDING TO STANDARD OF VISUAL INSPECTION(INSIDE VIEWING AREA) | Minor |
| | 9. LCD'S RAINBOW COLOR | STRONG DEVIATION COLOR (OR NEWTON RING) OF LCDREJECTED. OR ACCORDING TO LIMITED SAMPLE (IF NEEDED, AND INSIDE VIEWING AREA) | Minor |
| | 10. ELECTRICAL AND OPTICAL CHARACTERISTICS (CONTRAST, VOP, CHROMATICITY ETC) | ACCORDING TO SPECIFICATION OR DRAWING. (INSIDE VIEWING AREA) | Critical |
| ELECTRICAL | 11.MISSING LINE | MISSING DOT: LINE : CHARACTERREJECTED | Critical |
| | 12.SHORT CIRCUIT- WRONG PATTERN DISPLAY | NO DISPLAY - WRONG PATTERN DISPLAY - CURRENT CONSUMPTION OUT OF SPECIFICATION REJECTED | Critical |
| | 13. DOT DEFECT (FOR COLOR AND TFT) | | Minor |

Rev.V0 18/22



TEL: 86-755- 23037763

Mobile: +86-139-2528-0716

Web: www.kingtechgroup.cn



| NO. | CLASS | DARD OF VISUAL INSPECT | JUDGEMENT | | | | |
|--------|-------|---------------------------------------|------------------------------------------------------------------------------------------------|------------------------------------------------------------------------------------------------------------------------|--|--|--|
| 140. | CENOO | TI CM | (A) ROUND TYPE: | unit : mm. | | | |
| | | | DIAMETER (mm.) | ACCEPTABLE Q'TY | | | |
| | | | Φ ≤ 0.2 | DISREGARD | | | |
| | | | 0.2 < Φ ≤ 0.4 | 3 (Distance>5mm) | | | |
| | | BLACK AND WHITE SPOT | 0.4 < Φ ≤ 0.4 | 0 | | | |
| | | FOREIGN MATERIEL | NOTE: Φ=(LENGTH+WIDTH | | | | |
| 11.4.1 | MINOR | DUST IN THE CELL | (B) LINEAR TYPE: unit : mm. | | | | |
| | | BLEMISH | LENGTH WIDTH | ACCEPTABLE Q'TY | | | |
| | | SCRATCH | W | ≤0.05 DISREGARD | | | |
| | | | L ≤ 5.0 0.05 < W | ≤ 0.08 3 (Distance>5mm) | | | |
| | | | 0.08< W | FOLLOW ROUND TYPE | | | |
| | | | 0.00 * ** | FOLLOW ROOMS THE | | | |
| | | | | unit : mm. | | | |
| | | | DIAMETER | ACCEPTABLE Q'TY | | | |
| | | BUBBLE IN POLARIZER DENT ON POLARIZER | Φ ≦ 03 | DISREGARD | | | |
| 11.4.2 | MINOR | | 03 < Φ ≤ 0.6 | 3 (Distance>7mm) | | | |
| | | | 0.6 < Ф | 0 | | | |
| | | | × | | | | |
| | | | Items | ACC. Q'TY | | | |
| | | Dot Defect | Bright dot | N≤5 | | | |
| | | | Dark dot | N≦5 | | | |
| 11.4.3 | MINOR | | Note 2: Bright dot: Dots appear in which LCD panel is di Note 3: Dark dot: Dots appear d | e size of a defective dot over reded as one defective dot. bright and unchanged in size isplaying under black pattern. | | | |

Rev.V0 19/22

GTECH Kingtech Group Co., Ltd. --- Lcd Touchscreen Expert

Add: 2nd Floor, Building C, Jia Huang Yuan Technical Park, Tiegang, Xixiang, Bao'an District, Shenzhen city, Guangdong province, P.R.China 518126.

E-mail: Helen@kingtechgroup.cn

TEL: 86-755- 23037763

Mobile: +86-139-2528-0716

Web: www.kingtechgroup.cn



| NO. | CLASS | ITEM | JUDGEMEN | Т |
|---------|-------|---------------------------------------------------------|----------|-----------------------------------------------------------------------------------------------|
| 11.4.4 | MINOR | LCD GLASS CHIPPING | S | Y > S Reject |
| 11.4.5 | MINOR | LCD GLASS CHIPPING | SXX | X or Y > S Reject |
| 11.4.6 | MAJOR | LCD GLASS GLASS CRACK | Y | Y > (1/2) T Reject |
| 11.4.7 | MAJOR | LCD GLASS SCRIBE DEFECT | A + B | a> L/3 , A>1.5mm. Reject B: ACCORDING TO DIMENSION |
| 11.4.8 | MINOR | LCD GLASS CHIPPING (ON THE TERMINAL AREA) | T | $\Phi = (x+y)/2 > 2.5 \text{ mm}$ Reject |
| 11.4.9 | MINOR | LCD GLASS CHIPPING (ON THE TERMINAL SURFACE) | TZX | Y > (1/3) T Reject |
| 11.4.10 | MINOR | LCD GLASS CHIPPING | T Z | Y > T Reject |

Rev.V0 20/22

E-mail: Helen@kingtechgroup.cn

TEL: 86-755- 23037763

Mobile: +86-139-2528-0716

Web: www.kingtechgroup.cn



12. Handling Precautions

12.1 Mounting method

The LCD panel of KINGTECHTT module consists of two thin glass plates with polarizes which easily be damaged. And since the module in so constructed as to be fixed by utilizing fitting holes in the printed circuit board.

Extreme care should be needed when handling the LCD modules.

12.2 Caution of LCD handling and cleaning

When cleaning the display surface, Use soft cloth with solvent

[Recommended below] and wipe lightly

- Isopropyl alcohol
- Ethyl alcohol

Do not wipe the display surface with dry or hard materials that will damage the polarizer surface.

Do not use the following solvent:

- Water
- Aromatics

Do not wipe ITO pad area with the dry or hard materials that will damage the ITO patterns Do not use the following solvent on the pad or prevent it from being contaminated:

- Soldering flux
- Chlorine (CI) , Sulfur (S)

If goods were sent without being silicon coated on the pad, ITO patterns could be damaged due to the corrosion as time goes on.

If ITO corrosion happen by miss-handling or using some materials such as Chlorine (CI), Sulfur (S) from customer, Responsibility is on customer.

12.3 Caution against static charge

The LCD module use C-MOS LSI drivers, so we recommended that you:

Connect any unused input terminal to POWER or GROUND, do not input any signals before power is turned on, and ground your body, work/assembly areas, and assembly equipment to protect against static electricity.

12.4 packing

- Module employs LCD elements and must be treated as such.
- Avoid intense shock and falls from a height.
- To prevent modules from degradation, do not operate or store them exposed direct to sunshine or high temperature/humidity

12.5 Caution for operation

- It is an indispensable condition to drive LCD's within the specified voltage limit since the higher voltage then the limit cause the shorter LCD life.
- An electrochemical reaction due to direct current causes LCD's undesirable deterioration, so that the use of direct current drive should be avoided.
- Response time will be extremely delayed at lower temperature then the operating temperature range and on the other hand at higher temperature LCD's how dark color in them. However those phenomena do not mean malfunction or out of order with LCD's, which will come back in the specified operation temperature.
- If the display area is pushed hard during operation, some font will be abnormally displayed but it resumes normal condition after turning off once.
- Slight dew depositing on terminals is a cause for electro-chemical reaction resulting in terminal open circuit.

Usage under the maximum operating temperature, 50%Rh or less is required.

Rev.V0 21/22

E-mail: Helen@kingtechgroup.cn

TEL: 86-755- 23037763

Mobile: +86-139-2528-0716

Web: www.kingtechgroup.cn



12.6 storing

In the case of storing for a long period of time for instance, for years for the purpose or replacement use, the following ways are recommended.

- Storage in a polyethylene bag with the opening sealed so as not to enter fresh air outside in it. And with no desiccant.
- Placing in a dark place where neither exposure to direct sunlight nor light's keeping the storage temperature range.
- Storing with no touch on polarizer surface by the anything else.
 [It is recommended to store them as they have been contained in the inner container at the time of delivery from us

12.7 Safety

- It is recommendable to crash damaged or unnecessary LCD's into pieces and wash off liquid crystal by either of solvents such as acetone and ethanol, which should be burned up later.
- When any liquid leaked out of a damaged glass cell comes in contact with your hands, please wash it off well with soap and water

13. Precaution for Use

13.1

A limit sample should be provided by the both parties on an occasion when the both parties agreed its necessity. Judgment by a limit sample shall take effect after the limit sample has been established and confirmed by the both parties.

13.2

On the following occasions, the handing of problem should be decided through discussion and agreement between responsible of the both parties.

- When a question is arisen in this specification
- When a new problem is arisen which is not specified in this specifications
- When an inspection specifications change or operating condition change in customer is reported to KINGTECHTFT, and some problem is arisen in this specification due to the change
- When a new problem is arisen at the customer's operating set for sample evaluation in the customer site.

14. Packing Method

TBD

Rev.V0 22/22